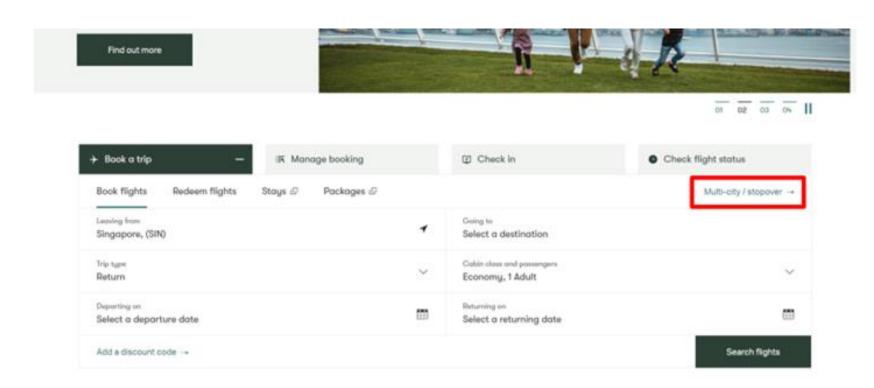



How to book a Stopover Itinerary

- Visit Cathay website.
- Click <u>Multi-city</u> / <u>stopover</u>, in the flight booking panel.



For example, you are going from Singapore to Tokyo and stopover in Hong Kong for 3 days.

- In the "LEAVING FROM" panel select Singapore.
- In the "GOING TO" panel select Tokyo.
- Click "Select dates".



Create your ultimate travel adventure

Make the most of your trip by adding up to four airports to your journey.

Learn more about things to do in Hong Kong >

Transiting in Hong Kong within 24 hours

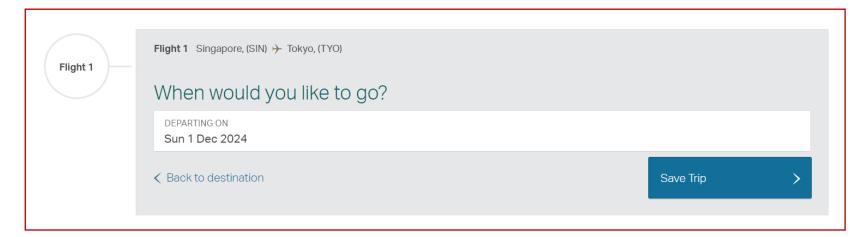
If you're transiting in Hong Kong within 24 hours, you don't need to include "Hong Kong" in your search. Your check-in baggage will also be checked through to your final destination.

Staying in Hong Kong for more than 24 hours

If you'd like to stay in Hong Kong for more than 24 hours, include "Hong Kong" in your search. You'll have to pick up your check-in baggage when arriving in Hong Kong.

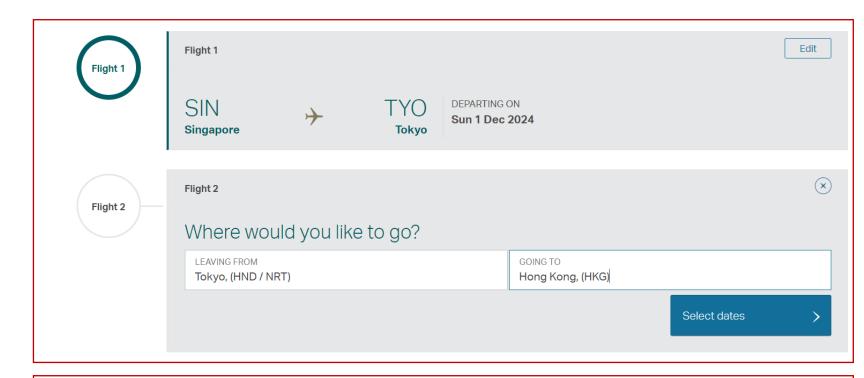


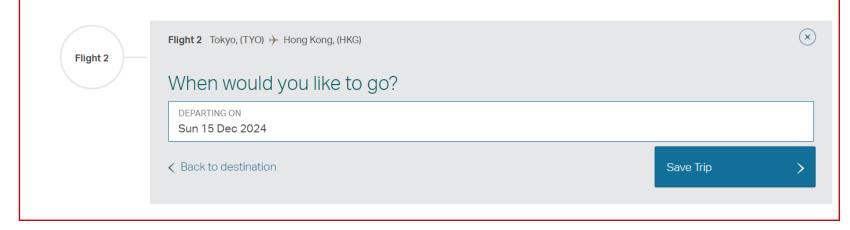
- Choose your desired flight date.
- Click "Save trip".
- Click "Add a flight".





- In the "LEAVING FROM" panel select Tokyo.
- In the "GOING TO" panel select Hong Kong.
- Click "Select dates".
- Choose your desired flight date.
- Click "Save trip".

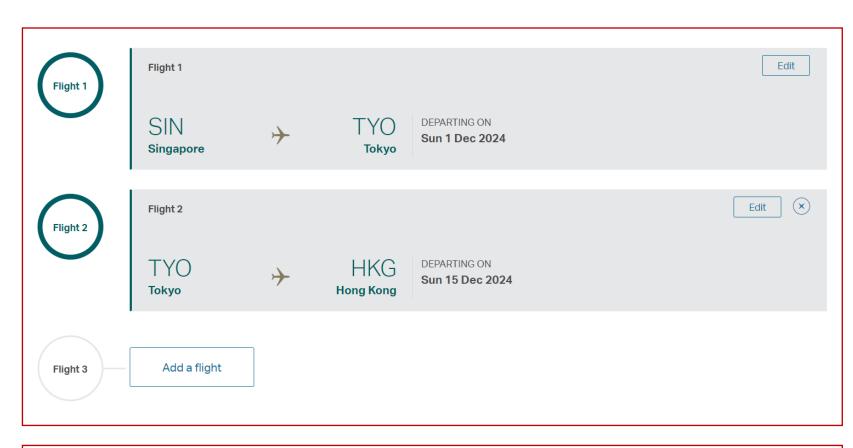


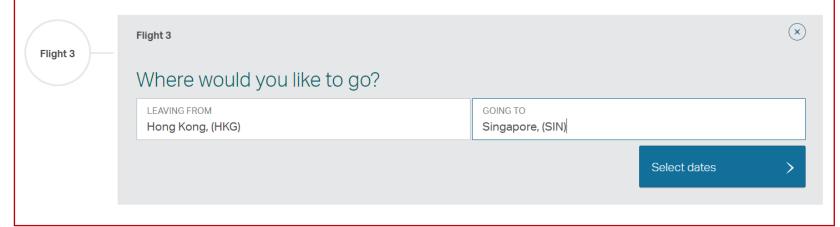


Click "Add a flight".

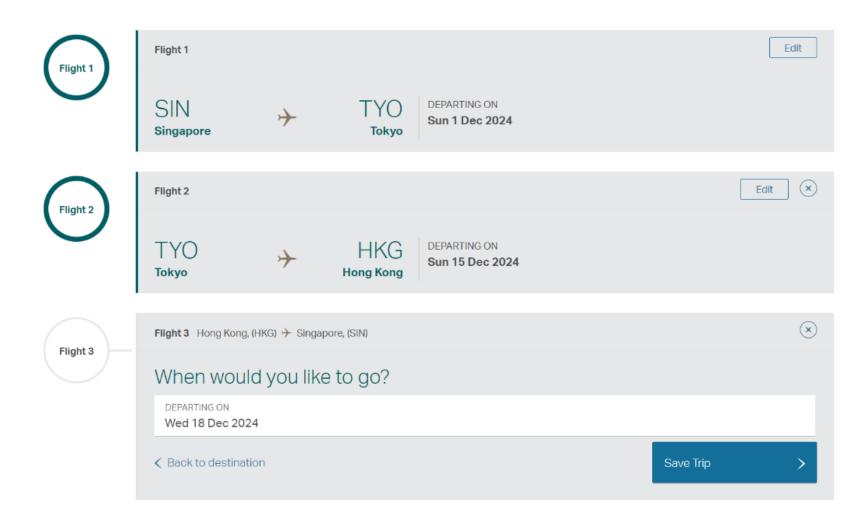
- In the "GOING TO" panel select Singapore.
- Click "Select dates".

*You can stay up to 168 hours in Hong Kong.

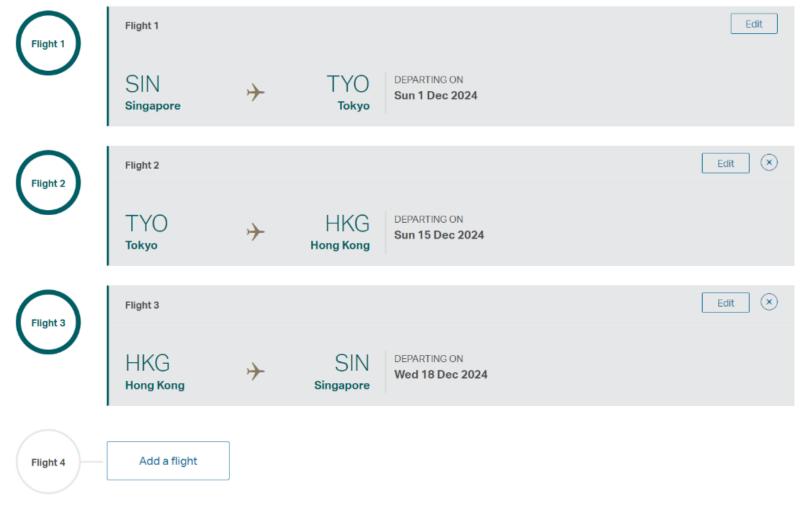




- Choose your desired flight date.
- Click "Save trip".



- Choose cabin class.
- Set number of passengers.
- Click "Search flights".
 - Select your flights.
 - Fill in Passenger information.
 - Proceed to payment.



Select cabin class and number of passenger(s)

CABIN CLASS
Economy

PASSENGERS
1 Passengers / Economy

Search flights